




# Connecticut 4-H Hippology Junior Station Activity

Write the letter from the answer bank provided on slide that matches the number of the picture – for each station. There is one station per slide. Blank answer sheet is in a separate file called junior station activity blank answer sheet.

All Slides adapted from - https://www.extension.iastate.edu/equine/files/page/files/Cumulative%20Practice%20Hippology%20Stations%202018.pdf

### Junior Station 1 Colors




### Junior Station 2 Breeds

	2	Match The Breed Of Horse With The Letters Below A PAINT B SADDLEBRED C PASO FINO
3	4	D APPALOOSA E NORWEGIAN FJORD F BELGIAN G TRAKEHNER H PERCHERON
5	6	I FREISIAN J QUARTER HORSE
7	8	_
9	10	

# Junior Station 3 Equipment



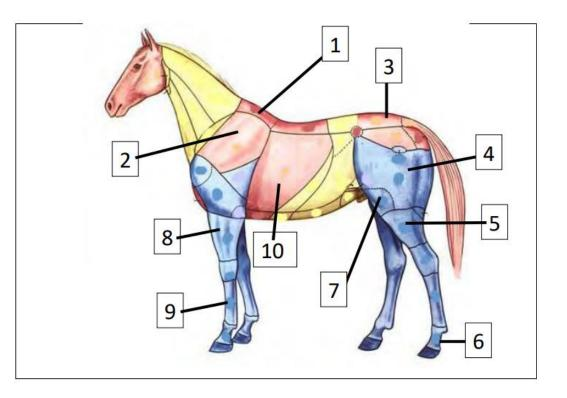
## Junior Station 4 Events



# Junior Station 5 Markings

1	2		MATCH THE HORSE MARKING WITH THE LETTERS BELOW
		A B	STAR STAR AND STRIP
		С	SNIP
		D	BALD
3	4	E	BLAZE
		F	STRIP
		G	CORONET
		Н	PASTERN
		I	SOCK
5	6	J	STOCKING
7	8		
9	10		

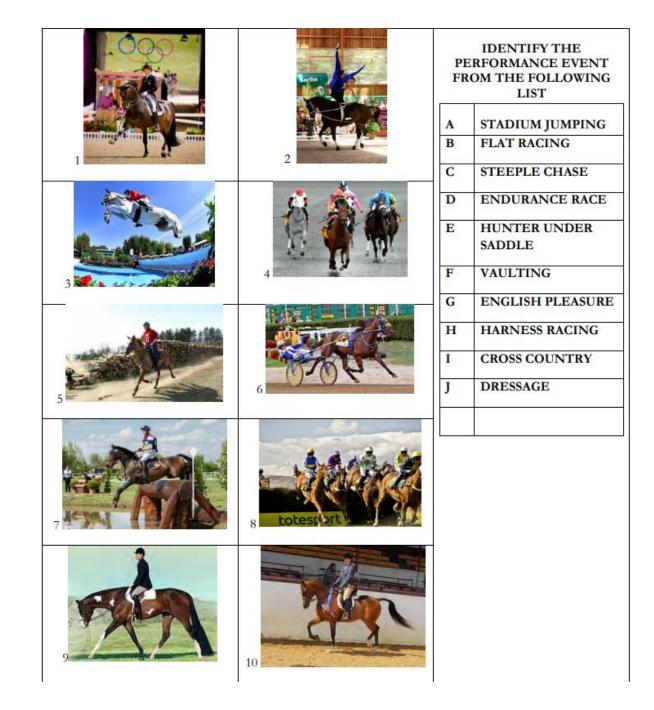
### Junior Station 6 External Parts



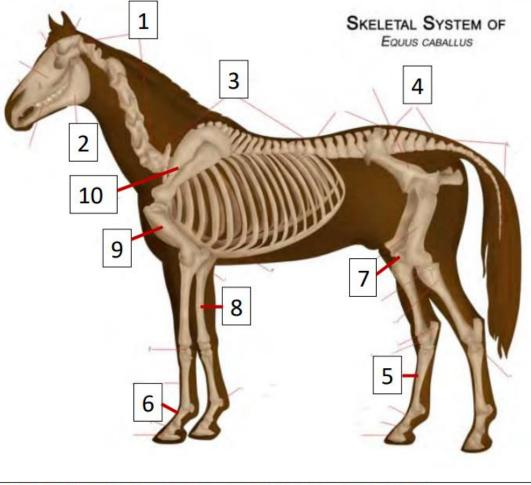
### IDENTIFY THE PARTS OF THE HORSE FROM THE FOLLOWING LIST

WITHERS	н	GASKIN	
SHOULDER	I	BARREL	
THIGH	J	CROUP	
STIFLE	0		
FOREARM	ð		
CANNON	22		
PASTERN			
	SHOULDER THIGH STIFLE FOREARM CANNON	WITHERSSHOULDERITHIGHJSTIFLEIFOREARMICANNONI	WITHERSSHOULDERITHIGHJCROUPSTIFLEFOREARMCANNON

## Junior Station 7 Performance Events



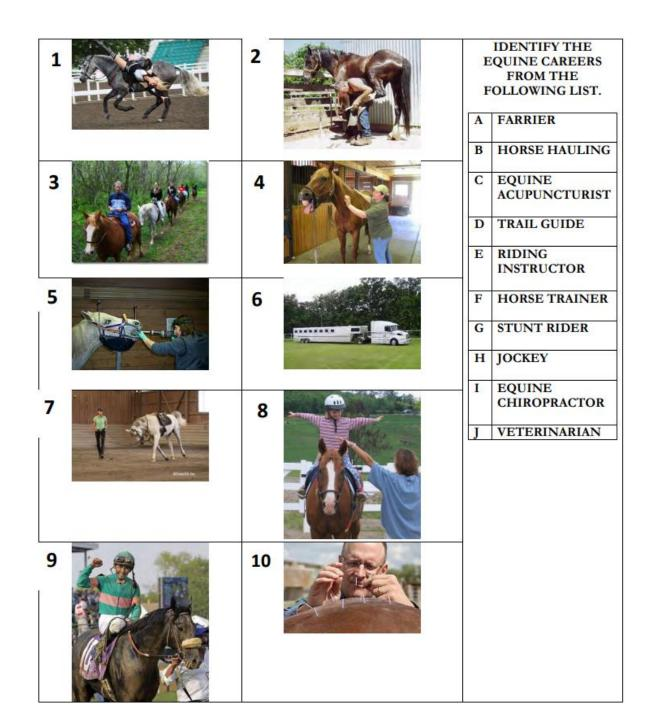
## Junior Station 8 Skeletal System



### IDENTIFY THE PARTS OF THE SKELETON FROM THE FOLLOWING LIST

CERVICAL VERTEBRAE	F	MANDIBLE	
RADIUS	G	METATARSUS	
LONG PASTERN BONE	н	THORACIC VERTEBRAE	
PATELLA	I	SCAPULA	
SACRUM	J	HUMERUS	
	RADIUS LONG PASTERN BONE PATELLA	CERVICAL VERTEBRAE       G         RADIUS       G         LONG PASTERN BONE       H         PATELLA       I	CERVICAL VERTEBRAE     G       RADIUS     G       LONG PASTERN BONE     H       PATELLA     I   SCAPULA

## Junior Station 9 Careers



## Junior Station 10 Conformation

